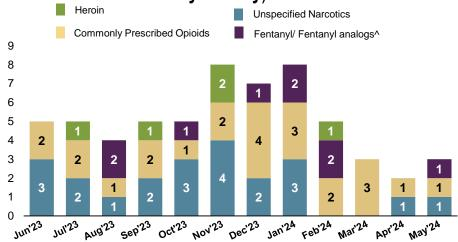


# **Stanly County**

## 2024\*YTD

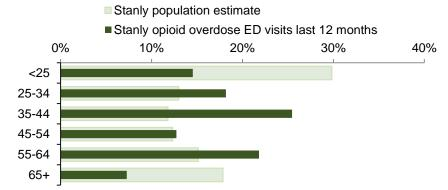
# **OPIOID OVERDOSE EMERGENCY DEPARTMENT VISITS**

### Opioid Overdose ED Visits Last 12 Months by Drug Class: Stanly County, 2023-2024\*



Note: ED visit data is provisional; Population Data-U.S. Census Bureau, http://quickfacts.census.gov; YTD: Year to date; For case definitions, go to https://www.inuryfreenc.ncdhhs.gov/DataSurveillance/poisoning/SummaryTableforPoisoningDefinitions.pdf

### **Opioid Overdose ED Visits by Age Group**



**Opioid Overdose ED Visits in Stanly County for 2024\* YTD** 

compared to

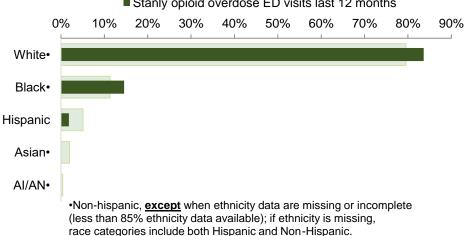
in Jan-May 2023

Source: NC DETECT: Data Source: ED; Custom Event: Overdose: Opioid Overdose V.2 (ICD-9/10-CM)

#### **Opioid Overdose ED Visits by Race Ethnicity**

Stanly population estimate

■ Stanly opioid overdose ED visits last 12 months



Note: NC DETECT is North Carolina's statewide syndromic surveillance system. There may be data quality issues affecting our counts: counties with <10 cases may not be true lack of opioid overdose cases but data quality issues; additionally, some hospitals use non-specific poisoning codes rather than specific opioid poisoning codes. For questions contact SubtanceUseData@dhhs.nc.gov

Al/AN (American Indian/ Alaskan Native).

