Harnett County

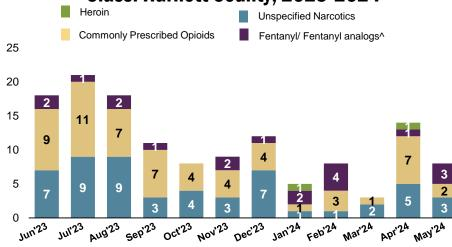


(NC)DETEC

6/15/2024

43 OPIOID OVERDOSE EMERGENCY DEPARTMENT VISITS

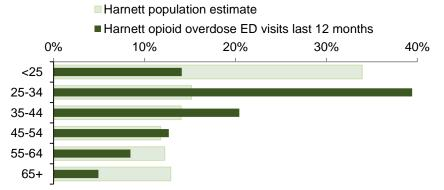
Opioid Overdose ED Visits Last 12 Months by Drug Class: Harnett County, 2023-2024*



Note: ED visit data is provisional; Population Data-U.S. Census Bureau, http://quickfacts.census.gov; YTD: Year to date; For case definitions, go to

https://www.inuryfreenc.ncdhhs.gov/DataSurveillance/poisoning/SummaryTableforPoisoningDefinitions.pdf and the second se

Opioid Overdose ED Visits by Age Group



3 Opioid Overdose ED Visits in Harnett County for 2024* YTD

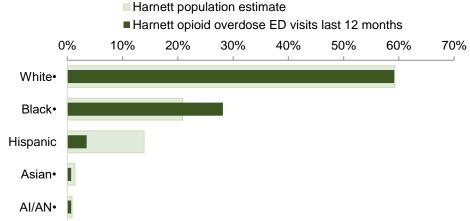
2024*YTD

compared to

in Jan-May 2023

Source: NC DETECT: Data Source: ED; Custom Event: Overdose: Opioid Overdose V.2 (ICD-9/10-CM)

Opioid Overdose ED Visits by Race Ethnicity



•Non-hispanic, <u>except</u> when ethnicity data are missing or incomplete (less than 85% ethnicity data available); if ethnicity is missing, race categories include both Hispanic and Non-Hispanic. Al/AN (American Indian/ Alaskan Native).

Note: NC DETECT is North Carolina's statewide syndromic surveillance system. There may be data quality issues affecting our counts: counties with <10 cases may not be true lack of opioid overdose cases but data quality issues; additionally, some hospitals use non-specific poisoning codes rather than specific opioid poisoning codes. For questions contact SubtanceUseData@dhhs.nc.gov

NORTH CAROLINA INJURY AND VIOLENCE PREVENTION

www.injuryfreenc.ncdhhs.gov