

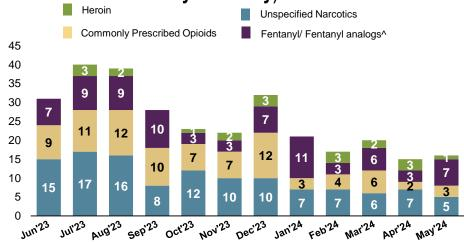
Forsyth County

2024*YTD

92

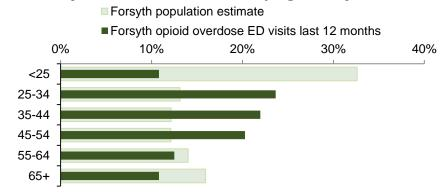
OPIOID OVERDOSE EMERGENCY DEPARTMENT VISITS

Opioid Overdose ED Visits Last 12 Months by Drug Class: Forsyth County, 2023-2024*



Note: ED visit data is provisional; Population Data-U.S. Census Bureau, http://quickfacts.census.gov; YTD: Year to date; For case definitions, go to https://www.inuryfreenc.ncdhhs.gov/DataSurveillance/poisoning/SummaryTableforPoisoningDefinitions.pdf

Opioid Overdose ED Visits by Age Group



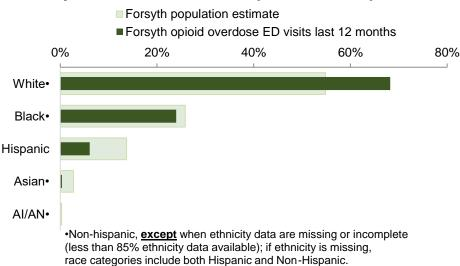
92 Opioid Overdose ED Visits in Forsyth County for 2024* YTD

compared to 13

in Jan-May 2023

Source: NC DETECT: Data Source: ED; Custom Event: Overdose: Opioid Overdose V.2 (ICD-9/10-CM)

Opioid Overdose ED Visits by Race Ethnicity



Note: NC DETECT is North Carolina's statewide syndromic surveillance system. There may be data quality issues affecting our counts: counties with <10 cases may not be true lack of opioid overdose cases but data quality issues; additionally, some hospitals use non-specific poisoning codes rather than specific opioid poisoning codes. For questions contact SubtanceUseData@dhhs.nc.gov

Al/AN (American Indian/ Alaskan Native).

