Catawba County

2024* YTD




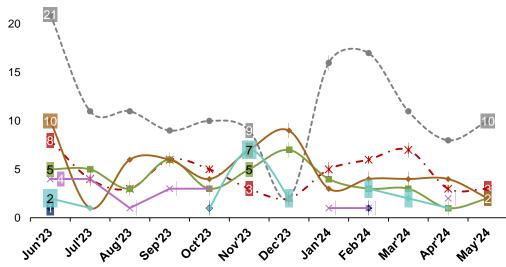
103

25

ED VISITS FOR OVERDOSE INVOLVING MEDICATIONS OR DRUGS WITH DEPENDENCY POTENTIAL

Med/Drug^ Overdose ED Visits by Med/Drug Class Last 12 Months: Catawba County





^Report is based on initial encounter, **unintentional** and **undetermined** intent cases only, for ICD10CM overdose codes of drugs and medications with dependency potential within **T40**, **T42**, **T43**, **T50.7**, and **T50.9**.

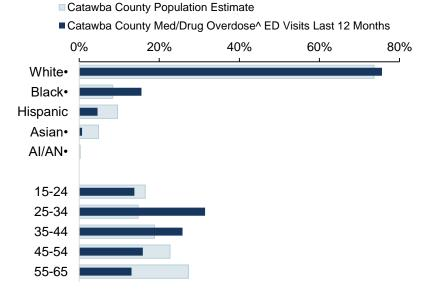
Note: Report is restricted to N.C. residents ages 15 to 65 years. Drug classes shown are <u>not mutually exclusive</u>, a person may have more than one drug overdose diagnosis code, therefore, a person may be represented in multiple lines in the graph above. *Data is provisional; YTD (Year to date). NC DETECT is North Carolina's statewide syndromic surveillance system. There may be data quality issues affecting our counts. Population Data-U.S. Census Bureau, http://quickfacts.census.gov

103 Overdose ED Visits for Med/Drugs^ with Dependency Potential in Catawba County, 2024*YTD

compared to 139 for Jan-May 2023*

Data Source: NC DETECT: ED; Syndrome: Overdose: Unintentional/ Undetermined Medication or Drug Overdose (>14/<66) (ICD-9/10-CM)

Med/Drug^ Overdose ED Visits by Race/Ethnicity and Age Group



*Non-hispanic, except when ethnicity data are missing or incomplete (less than 85% ethnicity data available); if ethnicity is missing, race categories include both Hispanic and Non-Hispanic.

Al/AN (American Indian/ Alaskan Native)